

DATASHEET

0805 Package Infrared Chip LED IR17-21C/TR8



Features

- Small double-end package
- Low forward voltage
- Good spectral matching to Si photo detector
- Pb free
- The product itself will remain within RoHS compliant version.
- Compliance with EU REACH

Descriptions

- IR17-21C/TR8 is an infrared emitting diode in miniature SMD package which is molded in a water clear plastic with flat top view lens.
- The device is spectrally matched with silicon photodiode and phototransistor.

Applications

- PCB mounted infrared sensor
- · Infrared emitting for miniature light barrier
- Floppy disk drive
- Optoelectronic switch
- Smoke detector

Device Selection Guide

Part Category	Chip Material	Lens Color
IR	GaAlAs	Water Clear

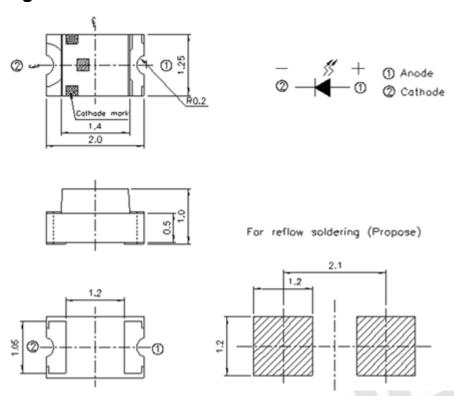
Copyright © 2014, Everlight All Rights Reserved.Release Date :2014/5/24.Issue No:DIR-0000981.Rev:4

www.everlight.com

Revision : 4 Release Date:2014-05-28 15:59:57.0



Package Dimensions



Notes: 1.All dimensions are in millimeters

2.Tolerances unless dimensions ±0.1mm

Absolute Maximum Ratings (Ta=25

Parameter	Symbol	Rating	Units
Continuous Forward Current	I _F	65	mA
Reverse Voltage	V_R	5	V
Operating Temperature	T_{opr}	-25 ~ +85	
Storage Temperature	T _{stg}	-40 ~ +85	
Soldering Temperature *1	T _{sol}	260	
Power Dissipation at(or			
below)	P_d	130	mW
25 Free Air Temperature			

Notes: *1:Soldering time 5 seconds.

Copyright © 2014, Everlight All Rights Reserved.Release Date :2014/5/24.Issue No:DIR-0000981 .Rev:4

www.everlight.com

Revision : 4 LifecyclePhase: Approved

2

Release Date:2014-05-28 15:59:57.0



Electro-Optical Characteristics (Ta=25)

Parameter	Symbol	Condition	Min.	Тур.	Max.	Units
Radiant Intensity	le	I _F =20mA	0.2	0.8		mW/sr
Peak Wavelength	λр	I _F =20mA		940		nm
Spectral Bandwidth	Δλ	I _F =20mA		45		nm
Forward Voltage	V _F	I _F =20mA		1.2	1.5	V
Reverse Current	I _R	V _R =5V			10	μA
View Angle	201/2	I _F =20mA		120		deg



3

Copyright © 2014, Everlight All Rights Reserved.Release Date :2014/5/24.Issue No:DIR-0000981 .Rev:4

www.everlight.com

Revision : 4 Release Date:2014-05-28 15:59:57.0



Typical Electro-Optical Characteristics Curves

Fig.1 Forward Current vs.

Ambient Temperature

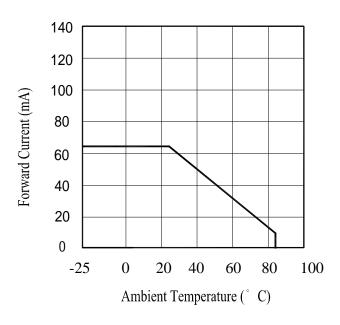


Fig.2 Spectral Distribution

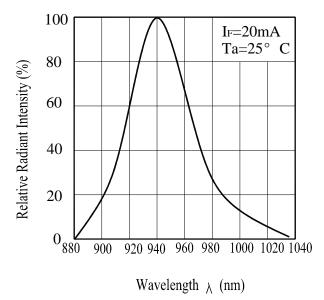
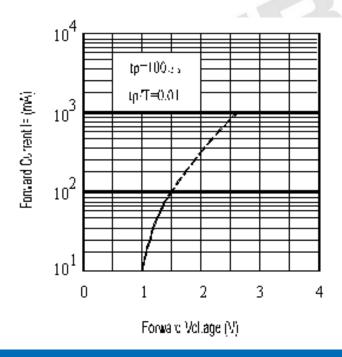


Fig.3 Forward Current vs. Forward Voltage

4



Copyright © 2014, Everlight All Rights Reserved.Release Date :2014/5/24.Issue No:DIR-0000981 .Rev:4

www.everlight.com

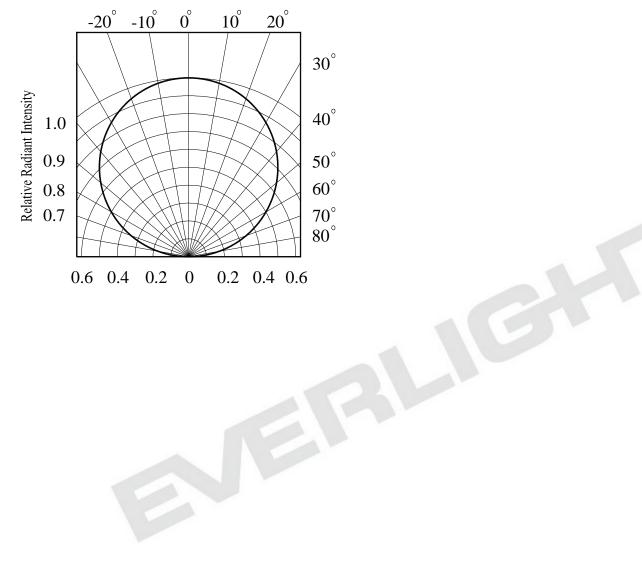
Revision : 4 Release Date:2014-05-28 15:59:57.0



Typical Electro-Optical Characteristics Curves

Fig.4 Relative Radiant Intensity vs.

Angular Displacement



Revision : 4 LifecyclePhase: Approved Release Date:2014-05-28 15:59:57.0



Precautions For Use

1. Over-current-proof

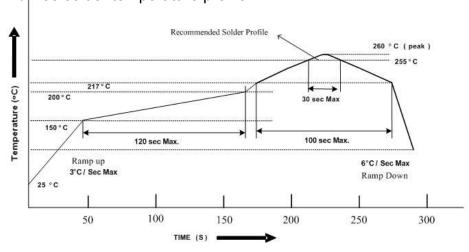
Customer must apply resistors for protection, otherwise slight voltage shift will cause big current change (Burn out will happen).

2. Storage

- 2.1 Do not open moisture proof bag before the products are ready to use.
- 2.2 Before opening the package, the LEDs should be kept at 30 or less and 90%RH or less.
- 2.3 The LEDs should be used within a year.
- 2.4 After opening the package, the LEDs should be kept at 30 or less and 60%RH or less.
- 2.5 The LEDs should be used within 168 hours (7 days) after opening the package.
- 2.6 If the moisture absorbent material (silica gel) has faded away or the LEDs have exceeded the storage time, baking treatment should be performed using the following conditions. Baking treatment: 60±5 for 48 hours.
- 3. Soldering Condition

6

3.1 Pb_rfree solder temperature profile



- 3.2 Reflow soldering should not be done more than two times.
- 3.3 When soldering, do not put stress on the LEDs during heating.
- 3.4 After soldering, do not warp the circuit board.

Approved

Copyright © 2014, Everlight All Rights Reserved.Release Date :2014/5/24.Issue No:DIR-0000981 .Rev:4

www.everlight.com

Revision : 4 **Expired Period: Forever** LifecyclePhase:

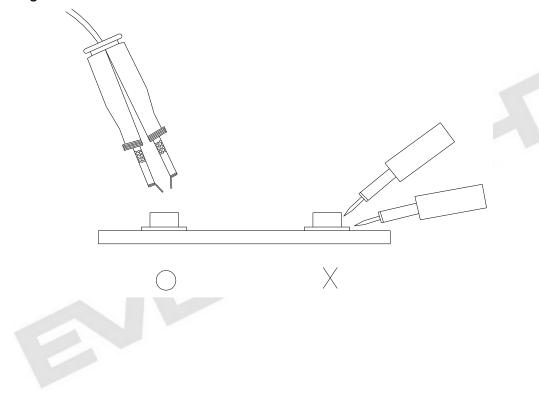


4. Soldering Iron

Each terminal is to go to the tip of soldering iron temperature less than 350 seconds within once in less than the soldering iron capacity 25W. Leave two seconds and more intervals, and do soldering of each terminal. Be careful because the damage of the product is often started at the time of the hand solder.

5. Repairing

Repair should not be done after the LEDs have been soldered. When repairing is unavoidable, a double-head soldering iron should be used (as below figure). It should be confirmed beforehand whether the characteristics of the LEDs will or will not be damaged by repairing.



Copyright © 2014, Everlight All Rights Reserved.Release Date :2014/5/24.lssue No:DIR-0000981 .Rev:4

www.everlight.com

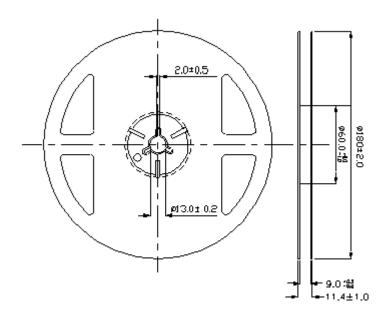
: 4 LifecyclePhase:

Revision

Release Date: 2014-05-28 15:59:57.0

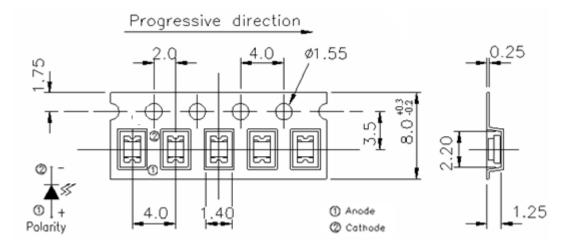


Package Dimensions



Note: The tolerances unless mentioned is ±0.1mm ,Unit = mm

Carrier Tape Dimensions: Loaded quantity 3000 PCS per reel:



Notes: 1.All dimensions are in millimeters

2.Tolerances unless dimensions ±0.1mm

Copyright © 2014, Everlight All Rights Reserved.Release Date :2014/5/24.Issue No:DIR-0000981 .Rev:4

www.everlight.com

Revision : 4

LifecyclePhase:

8

Release Date: 2014-05-28 15:59:57.0



Label Form Specification



CPN: Customer's Production Number

P/N : Production Number QTY: Packing Quantity

CAT: Ranks

HUE: Peak Wavelength

REF: Reference

LOT No: Lot Number

Notes

- Above specification may be changed without notice. EVERLIGHT will reserve authority on material change for above specification.
- When using this product, please observe the absolute maximum ratings and the instructions for using outlined in these specification sheets. EVERLIGHT assumes no responsibility for any damage resulting from use of the product which does not comply with the absolute maximum ratings and the instructions included in these specification sheets.
- These specification sheets include materials protected under copyright of EVERLIGHT corporation. Please don't reproduce or cause anyone to reproduce them without EVERLIGHT's consent.

EVERLIGHT ELECTRONICS CO., LTD.

Office: No. 6-8, Zhonghua Rd., Shulin Dist.,

New Taipei City 23860, Taiwan

Tel: 886-2-2685-6688

Fax: 886-2685-2699, 6897

http://www.everlight.com

9

Copyright © 2014, Everlight All Rights Reserved.Release Date :2014/5/24.Issue No:DIR-0000981 .Rev:4

www.everlight.com

Revision : 4 Release Date:2014-05-28 15:59:57.0